

Home Lifts Aritco 4000, Aritco 6000 Practical and stylish lifts for the home

Why choose Gartec?

Founded in 1994, Gartec is one of the longest established platform lift companies in the UK. Through installing more than 6,000 platform lifts to date (more than any other company), our experience means we have almost certainly worked on a project like yours.

A great combination

Aritco is a world-leading manufacturer of platform and home lifts, based in Sweden. Gartec is the UK's number one platform lift installer. Belonging to the same operating company means we enjoy a level of co-operation and partnership that few competitors can claim. This not only gives us unmatched product knowledge and expertise, it also means we can offer our clients the assurance of greater financial stability. No other UK company has more knowledge and experience of the Aritco range.

Our aim is to make your life easier

We'll work with you at every stage of your project to give you the support you need for a smooth and successful installation. Our experienced project management team will guide you through the approval stages leading you towards an agreed installation date. Our installation team and dedicated engineers will then work with you to the agreed timeframe and install your lift to your total satisfaction.

We keep your project on time and on budget and offer an unrivalled level of customer care. ISO 9001 certification means our processes are constantly reviewed and improved and customer satisfaction reviews are regularly carried out. Our commitment to service doesn't end when your lift is installed; your Gartec Home Lift is supplied with one year's warranty and two free service visits and we offer a range of service packages to ensure your lift keeps operating efficiently year after year.

EPSA

<u>/ A</u> \ 0000

Leading the Platform Lift Industry. As a founder member of the European Platform and Stairlift Association (EPSA), and through membership of the Lift and Escalator Industry Association (LEIA), Gartec takes a leadership role in shaping the platform lift industry.







HAS



"...It took just two days to install and was far smoother and simpler than I ever imagined. We now have the certainty of knowing that we can remain in our home forever without worrying about managing the stairs ...and as a bonus, our friends are so impressed we have a lift at home!"

- George Davison, SW London

The luxury of a lift in your home

A Gartec Home Lift complements any home whether new or existing, takes up less space, and is more affordable than you might imagine...


An Aritco 6000 represents the epitome of elegant Scandinavian design and makes a striking design feature for your home.

Alternatively, for a lift that discreetly blends into your existing surroundings, the Aritco 4000 with its neat, slimline look is specifically designed for occasions where space is a limitation.

Elegant, discreet, affordable.









Combining form and function

Whilst improving access and being hugely practical, Gartec's range of home lifts will add value as well as interest to your home. Whether this is your 'forever' home or you one day plan to sell, installing a Gartec Home Lift is a financially sound idea, improving the value of your home.

A home lift is there for you, your family and friends, however a home lift is so much more; laundry, prams and awkward or heavy items are all moved with ease. And the kids? Well they will just want to ride for fun.

Gartec Home Lifts are capable of travelling up to 13 metres, have capacity for up to 6 people and are easy to use for all the family.

Affordable luxury

The great majority of our customers are pleasantly surprised when it comes to price. Gartec's parent company builds many lifts in their modern, efficient factory, making a Gartec Home Lift comparable in cost to a small family car. That's luxury at a price you can afford.

Inexpensive to run too; with normal use, electrical consumption costs less than 10 pence per day. And with regular servicing, Gartec Home Lifts are well-known for working reliably, year after year.

Gartec Home Lifts also have minimal impact on the environment. In fact, Aritco is the first lift manufacturer to have an environmental product declaration on each lift.

Installs practically anywhere

Not all lifts are the same.

A conventional lift is difficult and expensive to install – it has a cabin, is operated by cables and requires a space consuming shaft with a machine room and a safety pit beneath it.

In contrast, a Gartec Home Lift does not require an existing shaft, pit or machine room. Instead, all the machinery is self-contained within the built-in shaft which makes the installation much simpler.

In essence, it can be installed practically anywhere, with minimal disruption.









Quick and easy installation

Whether you are planning a new-build or updating your existing home, all you need is a minimum available floor area of 910 x 870mm; sufficient space to install the Aritco 4000. Or, if you are planning to make a grand design statement, you might choose the Aritco 6000 with a choice of eight different size configurations.

The lift is usually fitted within a floor recess of just 50mm, although this is not essential as a ramped entrance can be provided. Since all Gartec Home Lifts are supplied as integrated units, on site construction work is kept to a minimum. This makes the installation exceptionally quick and easy and this is the key reason why Gartec Home Lift installations are complete within just two days, from start to finish.

If you have room for an extra cupboard or wardrobe, you probably have room for a Gartec Home Lift and your home could have more style, luxury and comfort in no time at all!

Could a home lift be something for you and your home?

If so, the next step is to assess how a lift could best be fitted in to your home or your plans. And that's something we would be delighted to help you with. Call Gartec on **01296 397100** for further details and a free consultation, or see **www.gartec.com** for more information.




Imagine the possibilities

Personalise your lift to complement or contrast with your interior's existing or proposed colour scheme. Most components, from the platform and shaft panels to the door and door frames, are available in a colour of your choice.

Choose from a huge range of finishes to ensure your lift meets your specifications. Door handles, platform handrail, flooring and more can be selected from a wide range of options.









Stylish glass panels

Glass is increasingly popular to building designers, with some of the most striking modern homes incorporating it in new and exciting ways. By specifying the home lift with 2.5m high glazed shaft panels, to coin a phrase, you too can see the light.

Flexible access

To utilize your space efficiently, entrances can be designed to allow access to the lift on three sides. As standard, Gartec Home Lifts are supplied with glass panel doors and the frames powder coated to a white finish. To aid user access, all doors are fitted with self-closing mechanisms.





A choice of platform sizes

A choice of 11 platform sizes: from the compact 805 x 580mm, up to the impressive 1000 x 1980mm. Gartec will advise you which size is most suited to your own personal criteria.

Helpful design features

Safety is of course, paramount to us. Gartec Home Lifts include standard safety features such as battery backup lowering which, in the event of a power cut, allows the user of the lift to release themselves without the need to call an additional service.

Personalise externally...

Glass

You can choose from four different nuances of glass: clear, frosted, tinted and dark tinted.

Shaft A fully enclosed lift shaft which forms the lift's walls. Highly resistant to knocks and shocks.

OPTION	4000	6000		OPTION	4000	6000	
GL doors A glass and steel door with concealed door closer. Painted white as standard with aluminium trims to the glass area.	5	5		Glazing tints Clear glass as standard; chose from: Dark Tinted Glass (JT5) Frost Glass (JT23) Tinted Glass (JT16) Clear Glass (JT0).	0	0	лт5 лт23 лт16 лтс
Door alternatives Fire doors 60 mins certified, GD style, HG style; all doors include concealed door closers and are painted white as standard with aluminium trims to the glass area.	-	0		Lift colour other than white A spectrum of 210 colours is available to choose from the RAL architectural classic range.	0	0	
Double hinged glass doors Includes concealed automatic openers. Door	0	0		Oak or aluminium door threshold Make your choice of contemporary aluminium or traditional oak effect.	1	1	
leafs are centre opening with aluminium trims to the glass area.				Ramped entry to lift For situations where creating a 50mm recess in the floor is not achievable.	0	0	
aluminium Open ended rod style, finger print resistant finish.		<i>√</i>	T	Landing call station painted white Nominally positioned on the lift door frame.	1	5	
Door handle – stainless steel Brushed finish open ended rod style.	0	0		Landing call station stainless steel Nominally positioned on the lift door frame.	0	0	
Automatic door opening Press the call station button to open the door. Replaces the concealed door closer.	0	0		Lift position indicators on the landings Illuminated LED display indicating where the lift is	0	0	
Shaft glazing With 3 pre-set sizes and further options for glazing up to 2500mm high panels, make a truly stunning statement with your lift.	0	0	e de la companya de l	Key switch on door Used to restrict access to the lift. Can be used to both call and send the lift.	O	0	

Door Several options available; such as fire & smoke-proof doors, double-hinged glass doors, half-height doors or full-height doors.





Colour



Aritco 4000/6000 – external options



Aritco 4000/6000 – internal options

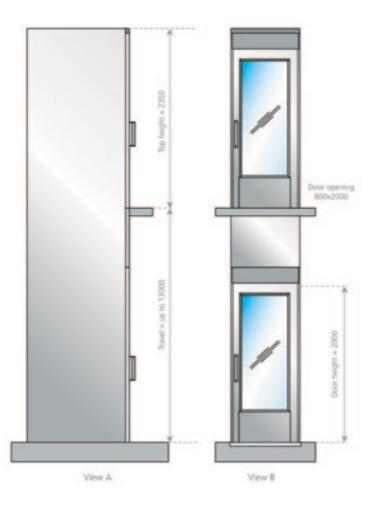
OPTION	4000	6000	
Platform handrail – aluminium	5	1	
Open ended rod style, finger print resistant finish.			
Platform handrail – stainless steel	O	О	
Brushed finish open ended rod style.			-
Platform flooring – vinyl	1	1	
Four choices: Grey, Oiled Oak, European Oak, Classic Walnut.			
Platform flooring – rubber	0	0	
Five choices: Black Check, Grey Check, Red Check, Black Studding, Grey Studding.			
Self-release emergency lowering Allows for safe travel	1	5	
under battery power to the nearest floor in case of mains power failure.			
Telephone on platform	1	√	
For making and receiving emergency calls.			0.000000
Autodialler	0	0	
A hands free device for making emergency calls. Dials automatically when the alarm button is pressed.			0 .0

Aritco 4000 – Technical specification

These drawings show a typical platform lift with 805 x 1080 mm platform. Other platform and door configurations are available. CAD drawings for all sizes are available on request.

These drawings show a typical platform lift with 1100 x 1480 mm platform and through car configuration. Other platform and door configurations are available. CAD drawings for all sizes are available on request.





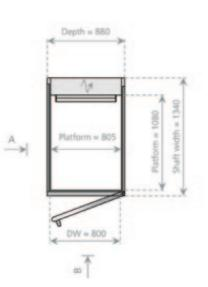


Aritco 6000 specifications

Structural opening [w x d]	1305 x 1190	1305 x 1430	1305 x 1630	1405 x 1430	1405 x 1630	1405 x 2130	1505 x 1630	1505 x 1730
Shaft size	1275 x 1160	1275 x 1400	1275 x 1600	1375 x 1400	1375 x 1600	1375 x 2100	1475 x 1600	1475 x 1700
Platform size	900 x 1040	900 x 1280	900 x 1480	1000 x 1280	1000 x 1480	1000 x 1980	1100 x 1480	1100 x 1580
Doors A-side	800	800	800	900	900	900	900	900
Doors B-side	800	900	900	900	900	900	900	900
Doors p-side		Increase structural opening and shaft size by +25mm on width dimension						
Doors C-side	800	800	800	900	900	900	900	900
Half height door upper level *	Yes	Yes	Yes	Yes	Yes	Yes (side A & C)	Yes	Yes
Load [kg]	410	410	410/500	410	410/500	500	410/500	500
Travel [mm]	250 - 13000	250 - 13000	250 - 13000	250 - 13000	250 - 13000	250 - 13000	250 - 13000	250 - 13000
Rated speed [m/s]	0.15	0.15	0.15	0.15	0.15	0.15	0.15	0.15
Power requirement	3 phase, 400V, 20A as standard, 1 phase 230V 20A option available							

Aritco 4000 specifications

Structural	910 x 870	910 x 1170	910 x 1370			
opening [w x d]	(add 25mm to the width for doors on side A & C)					
Platform size [w x d]	805 x 580	805 x 880	805 x 1080			
Speed	0.15 m/s					
Travel	13 metres					
Motor	1.1 kW					
Power requirement	230V, 1 ph, 50 Hz					
Rated load	250kg					
Controls	Constant pressure button					





+15

8

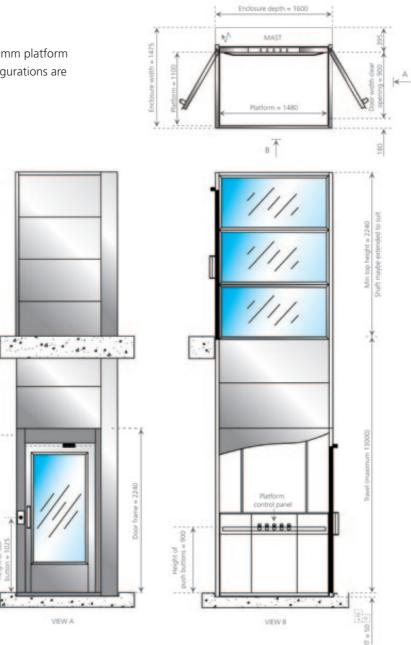
All dimensions are in millimetres.

50

370

(*) Note that half height door on upper level is only available for lifts that travel up to 3m.

Aritco 6000 – Technical specification



Gartec and our Swedish manufacturer are both part of the Aritco Group. Belonging to the same operating company means we enjoy a level of co-operation and partnership that few competitors can claim.

As a founder member of the European Platform and Stairlift Association (EPSA), and through membership of the Lift and Escalator Industry Association (LEIA), Gartec has always taken an active role in shaping the Platform Lift industry.

For all your platform lift needs, from service to installation, new lift sales to refurbishment, you can count on Gartec – our experience means we have almost certainly worked on a project like yours.





Contact Gartec on 01296 397100 or www.gartec.com



GARTEC Limited Midshires Business Park Smeaton Close, Aylesbury Buckinghamshire, HP19 8HL

Tel: 01296 397100 Fax: 01296 397600 Email: sales@gartec.com

www.gartec.com

